Distinct Designs Studio Collection

RUBBER FLOORING SELECTION MADE SIMPLE.





Distinct Designs Studio Collection

A COORDINATED APPROACH TO RUBBER FLOORING.

As the basis for the Distinct Designs Studio Collection, rubber flooring is ideal for creating coordinated and functional commercial spaces. Constructed of durable, sustainable materials, this science-backed flooring offers comfort, long-lasting performance, easy installation and maintenance and a streamlined design process.

Select your profile

Choose from smooth or textured profiles that include a hammered look and low- and high-profile options featuring a variety of circular, weave and square patterns.

Select your color

The collection includes three palettes: FlexTones, which includes 68 solid colors; SpexTones, comprised of 28 speckled colors; and the Evolving Styles palette, which consists of two complementary groupings, Creative Elements with 22 marbleized colors and Wood Elements with 11 wood-look designs.

Select your size

The Distinct Designs Studio Collection offers rubber sheet in four roll sizes plus four tile and three plank sizes to best suit your designs and the intended space.*

Complete your coordination

To achieve a unified appearance throughout any environment, select stair treads, wall base and accessories in coordinating palettes and profiles.

*Flooring size options vary by profile and color palette. Specific information is located on the "Distinct Designs Rubber Flooring Profiles" panels.



Distinct Designs Color Palettes

The collection includes three palettes, providing a wide range of solid and patterned colors.

FlexTones® Color Palette 68 SOLID COLORS

68 SOLIL	COLOR	5							
Blush 500	Dark Beige 037	Jojoba 513	Gainsboro 523	Black Dahlia 01	Chocolate 072	Limerick 507	Delft Pansy 035	Rose Quartz	Gray 036
100	037	515	323	01	072	307		333	0.00
Cinereous 501	Cappuccino 065	Meditation 514	Grullo 524	Cricket 520	Milk Chocolate 056	Asparagus 510	Blue 013	Umber 078	Pebble 023
NOT	005	514	324	320	058	310	013	078	023
aupe 016	Almond 022	Cinder 515	Winter Gray 529	Storm Cloud 516	Bark 02	Balsam 511	Midnight Blue 099	Charcoal 03	Light Gray 025
Cobblestone 16	Neutrail 020	Whisper 518	Windswept 530	Black Brown 071	Heirloom Rose 502	Clover 512	Foxglove 526	Graystone 092	Fjord 043
Aeridian Bone 30	Barley 034	Elephant 519	Wenge 531	Camouflage 505	Bullseye 503	Gulf Shores 517	Cerulean 527	Graphite 093	Linen 011
lune 32	Laurel Green 508	Titanium 091	Outer Space 525	Coffee Bean 04	Toucan 504	Bondi Blue 521	Wisteria 528	Medium Gray 014	
Driftwood 077	Bonsai 509	Nickel 090	Blue Shadow 058	Outer Banks 038	Sunglow 506	Rackley 522	Lilac 532	Stone 024	
ainsboro w/ irullo 2E-112	Cricket w/ Whisper & Elephant	Jojoba w/ Meditation CE-120	Blue CE-131	Charcoal w/ Black CE-143	Beige w/ White & Brown		Meridian Bone w/ Outer Banks	Outer Banks w/ Meridian Bone	Simply Cherry WE-104
A STATE	CE-116				CE-119		WE-138	WE-136	
Grullo w/ Duter Space 2E-115	Whisper w/ Elephant CE-117	Balsam CE-118	Foxglove w/ Gainsboro CE-124	Light Gray CE-125	Beige w/ Brown CE-123		Barley w/ Neutrail WE-128	Outer Banks w/ Coffee Bean & Chocolate WE-134	Vintage Pecan WE-105
Software and	784			- Territ				Sa.	9-3-A
Duter Space v/ Grullo 2E-113	Black Dahlia w/ Camouflage CE-108	Gulf Shores w/ Delft Pansy CE-121	Gainsboro w/ Wisteria CE-127	French Gray w/ Black CE-103			Camouflage w/ Barley & Neutrail WE-129	Bark w/ Cinereous & Blush WE-141	Amber Maple WE-106
Far				and the state			and the second		
Black w/ White CE-109	Camouflage w/ Black Dahlia CE-114	Delft Pansy CE-135	Wisteria w/ Gainsboro CE-126	Cinereous w/ Blush CE-102			Coffee Bean w/ Outer Banks WE-130	Gray w/ Graphite WE-142	
	ones [™] C KLED CO	olor Pal LORS	ette						
1							- - 		
Meridian Bone v/ Barley, Duter Banks	Blue Shadow w/ Delft Pansy, Doe 058	Camouflage w/ Fjord, Black Brown	Heirloom Rose w/ Blush, Cinereous	Sunglow w/ Neutrail, Black Brown 712	Clover w/ Storm Cloud, Whisper	Rackley w/ Delft Pansy, Titanium	Cerulean w/ Gainsboro, Midnight	Medium Gray w/ Graphite, Seashell 014	Arctic w/ Nicke Titanium, Line 029
704		706	709		716	719	Midnight Blue 722		
S 18 2 4	1 1 5 -		100	Sec. Sec.			1	16 m 31	





Graphite, Linen 090

Black Dahli w/ Umber, Graphite 705

Milk Chocola w/ Bark, Doe 056

Chocolate w/ Almond, Cappuccino 707

Balsam w/ Laurel Green, Storm Cloud 715 Coffee Bean, Almond 711

Bullseye w/ Linen, Umber 710

Bondi Blue w/ Titanium, Cricket 718

Foxglove w/ Gainsboro, Outer Space

Pebble w/ Umber, Stone 724



Delft Pansy, Medium Gray 025

Limerick w/ Laurel Green, Cricket 713

Gulf Shores w/ Delft Pansy, Whisper 717

Delft Pansy w/ Winsor, Doe 035

Charcoal w/ Black Dahlia, Doe 03

Wisteria w/ Winter Gray, Wenge 723



Distinct Designs Rubber Flooring Profiles

SMART, VERSATILE, HIGH-PERFORMANCE FLOORING.

- PVC-free, environmentally responsible construction
- \sim Exceeds ADA recommendations for slip resistance
- ~ Abrasion and chemical resistant for added safety
- ~ Excellent resistance to fungi in accordance with ASTM G21



Radial[®] High Profile (RBT)

Gauge	1/8"
Size	18"×18"
Pieces/Ctn	20
Weight/Ctn	46 Lbs.
Sq. Ft./Ctn	45



Hammered (SE)

1 101111101010	(0 -)	
Gauge	1/8"	1/8"
Size	12"×12"	18"×18"
Pieces/Ctn	45	20
Weight/Ctn	46 Lbs.	46 Lbs.
Sq. Ft./Ctn	45	45
Gauge	1/8"	1/8"
Size	24"×24"	36"×36"
Pieces/Ctn	14	6
Weight/Ctn	70 Lbs.	62 Lbs.
Sq. Ft./Ctn	56	54
Gauge	1/8"	1/8"
Size	6"× 36"	12"× 36"
Pieces/Ctn	18	10
Weight/Ctn	31.05 Lbs.	34.50 Lbs.
Sq. Ft./Ctn	27	30
Gauge Size Pieces/Ctn Weight/Ctn Sq. Ft./Ctn	1/8" 18"×36" 6 31.05 Lbs. 27	20



Radial[®] Low Profile (RLT)

Gauge	1/8"
Size	18"×18"
Pieces/Ctn	20
Weight/Ctn	46 Lbs.
Sq. Ft./Ctn	45



Smooth (SM)

	r	
Gauge	1/8"	1/8"
Size	12"×12"	18"×18"
Pieces/Ctn	45	20
Weight/Ctn	52 Lbs.	52 Lbs.
Sq. Ft./Ctn	45	45
Gauge	1/8"	1/8"
Size	36"×36"	6"×36"
Pieces/Ctn	6	18
Weight/Ctn	62 Lbs.	31.05 Lbs.
Sq. Ft./Ctn	54	27
Gauge Size Pieces/Ctn Weight/Ctn Sq. Ft./Ctn	10	1/8" 18"×36" 6 31.05 Lbs. 27

Smooth tile and plank available in Evolving Styles and SpexTones colors only.

Smooth rolls available in Evolving Styles colors only.





Radial[®] II (RGT)

Gauge Size Pieces/Ctn Weight/Ctn Sq. Ft./Ctn 1/8" 18"×18" 20 46 Lbs. 45



Weave (WV)

Gauge Size Pieces/Ctn Weight/Ctn Sq. Ft./Ctn 1/8" 18"×18" 20 46 Lbs. 45



Radial® III (RCT)	
Gauge	1/8"
Size	18"×18"
Pieces/Ctn	20
Weight/Ctn	46 Lbs.
Sq. Ft./Ctn	45

-			\square	\square		\square	Ľ
							1
F	-	-		-	-	-	-
_							
n							T
_							L
n							T
_							L
						1	T
_							L
						1	T
_							L

Square² (SQ)

- Gauge Size Pieces/Ctn Weight/Ctn Sq. Ft./Ctn
- 1/8" 18"×18" 20 46 Lbs. 45

1/8" Smooth Rolls

36" × 20' (7 Sq. Yds./Roll; 10.8 Lbs./Sq. Yd.) 36" × 40' (13 Sq. Yds./Roll; 10.8 Lbs./Sq. Yd.) 48" × 20' (9 Sq. Yds./Roll; 10.8 Lbs./Sq. Yd.) 48" × 40' (18 Sq. Yds./Roll; 10.8 Lbs./Sq. Yd.)

.100" Smooth Rolls

36" × 20' (7 Sq. Yds./Roll; 8.5 Lbs./Sq. Yd.) 36" × 40' (13 Sq. Yds./Roll; 8.5 Lbs./Sq. Yd.) 48" × 20' (9 Sq. Yds./Roll; 8.5 Lbs./Sq. Yd.) 48" × 40' (18 Sq. Yds./Roll; 8.5 Lbs./Sq. Yd.)

Sheet rubber manufactured untrimmed must be double cut on the job site. IMO and Repel formulation not available in sheet.

Add HW to color number for pre-grooved heat weld tiles available in $36" \times 36" \times 1/8"$ gauge.



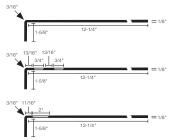
Distinct Designs Rubber Stair Treads

STYLE + SAFETY FROM DESIGN THROUGH INSTALLATION + BEYOND.

Our treads install easily—typically without the use of epoxy nose filler—and require no added coatings, sealers or finishes. Plus, they're available with smooth or ribbed inserts, grit strips and reinforced metal nose tread options.

HEAVY DUTY SMOOTH 120, 130 + 170

Gauge Depth Lengths Nose Pieces/Ctn Weight/Lin. Ft. Matching Profile 3/16" at nose 12-1/4" 36", 42", 48", 54", 60", 66", 72" Square 10 1.5 Lbs. Smooth Tile or Sheet and Diamond Landing



170 treads are not available with Glow-in-the-Dark grit strips or smooth and ribbed rubber inserts. 130 tread grit strips available in black only.





130 Safety Rib two 3/4" strips



Smooth (SM)

EXTRA HEAVY DUTY RADIAL 500 + 575

Gauge Depth Lengths Nose Pieces/Ctn Weight/Lin. Ft. Matching Profile 5/16" at nose 12" 36", 42", 48", 54", 60", 66", 72" Square 6 2.8 Lbs. Radial High Profile (RBT)





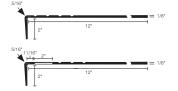
575 Visually Impaired Contrast 2" strip





Radial High Profile (RBT)

Exclusive metal-reinforced nose included.





HEAVY DUTY RADIAL 550 + 585


Gauge Depth Lengths

Nose

Pieces/Ctn Weight/Lin. Ft.

Matching Profile

3/16" at nose 12" 36", 42", 48", 54", 60", 66", 72", 78", 84", 90", 96", 102", 108" Square, adjustable to 60° 6 (72" or less), 4 (78" and up) 2.4 Lbs. Radial High Profile (RBT)





550

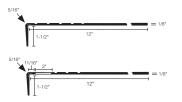
Radial High Profile (RBT)

EXTRA HEAVY DUTY DIAMOND 600 + 675

Gauge Depth Lengths Nose Pieces/Ctn Weight/Lin. Ft. Matching Profile 5/16" at nose 12" 36", 42", 48", 54", 60", 66", 72" Square 6 2.8 Lbs. (600), 2.4 Lbs. (675) Smooth Tile or Sheet and Diamond Landing

600

Exclusive metal-reinforced nose included.



675 Textured/Visually Impaired Contrast 2" strip





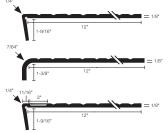
Diamond

HEAVY DUTY DIAMOND 650 + 685

Gauge

Depth Lengths

Nose Pieces/Ctn Weight/Lin. Ft. Matching Profile Square 1/4" at nose Round 7/64" at nose 12" 36", 42", 48", 54", 60", 66", 72", 78", 84", 90", 96", 102", 108" Round nose only up to 72" in length 6 (72" or less), 4 (78" and up) 2.25 Lbs. Smooth Tile or Sheet and Diamond Landing









685 Textured 2" strip



HEAVY DUTY RADIAL II 701 + 776

Gauge Depth Lengths

Nose

3/16

Pieces/Ctn

Weight/Lin. Ft.

Matching Profile

1


1-9/16

0/16

3/16" at nose 12" 36", 42", 48", 54", 60", 66", 72", 78", 84", 90", 96", 102", 108" Square, adjustable to 60° 6 (72" or less), 4 (78" and up) 2.0 Lbs. Radial II (RGT)

1/8

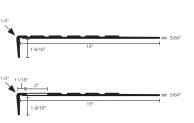
= 1/8"



Radial II (RGT)

HEAVY DUTY EXTENDED RADIAL II 701E + 776E

Gauge Depth Lengths Nose Pieces/Ctn Weight/Lin. Ft. Matching Profile 1/4" at nose 15" 36", 42", 48", 54", 60", 66", 72" Square, adjustable to 60° 6 (48" or less), 4 (54" and up) 2.0 Lbs. Radial II (RGT)







Radial II (RGT)

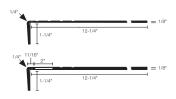
HEAVY DUTY SQUARE² 800 + 875



1/4" at nose 12-1/4" 36", 42", 48", 54", 60", 66", 72" Square 2.8 Lbs. Square² (SQ)

Exclusive metal-reinforced nose included.

6







Square² (SQ)

HEAVY DUTY HAMMERED TREAD WITH ADJUSTABLE SQUARE NOSE 900 + 975

36", 42", 48", 54", 60", 66", 72", 78", 84", 90", 96", 102", 108"

13/64" at nose

Square, adjustable 6 (72" or less) 4 (78" and up)

Hammered (SE)

12-1/2

2.0 Lbs.

Gauge Depth Lengths

Nose Pieces/Ctn

Weight/Lin. Ft.

Matching Profile

 $13.64^{\circ} \underbrace{12.1/2^{\circ}}_{2^{\circ}} = 1.8^{\circ}$ $13.64^{\circ} \underbrace{11/6^{\circ}}_{2^{\circ}} \underbrace{12.1/2^{\circ}}_{2^{\circ}} = 1.8^{\circ}$

900

975 Visually Impaired Contrast 2" strip



Hammered (SE)

HEAVY DUTY RADIAL II ONE-PIECE TREAD WITH RISER 1701 + 1776

Gauge Depth Lengths

Nose Pieces/Ctn

1/4"

Weight/Lin. Ft. Matching Profile 1/4" at nose 20-1/2" 36", 42", 48", 54", 60", 66", 72", 78", 84", 90", 96", 102", 108" Square, adjustable to 60° 6 (48" or less) 4 (54" and up) 2.5 Lbs. Radial II (RGT)

H_1-9/16"	20-1/2*	= 3/32"
^{1/4*} 11/16*		
►1-9/16"	20-1/2*	= 3/32*





Radial II (RGT)

HEAVY DUTY HAMMERED ONE-PIECE TREAD WITH RISER 1900 + 1975 Gauge 13/64" at nose

Gauge Depth Lengths

Nose Pieces/Ctn Weight/Lin. Ft.

Matching Profile

1-5/8

20-3/8" 36", 42", 48", 54", 60", 66", 72", 78", 84", 90", 96", 102", 108" Square 6 (72" or less) 4 (78" and up) 2.5 Lbs. Hammered (SE)

1975 Vieually Im

1975 Visually Impaired Contrast 2° strip

1900



Hammered (SE)



13/64" 11/16

Go filler-free. Flexco Resilient Stair Treads no longer require epoxy nose filler for most installations.



5/64"

= 5/64"

Magnified cutaway to show metal-reinforced nose.

DIAMOND LANDING TILE

Rubber, diamond-pattern landing tiles are available in all three Distinct Designs Studio Collection palettes to coordinate with our stair treads, ADWT, risers and stringers.

Order prefix: DSA

Gauge Size Pieces/Ctn Weight/Ctn Sq. Ft./Ctn 3/16" 27"×27" 6 40.2 Lbs. 30.37



Black Dahlia

Blue 013

Light Gray 025 Bark 02

Medium Gray 014

Dune 032 Charcoa 03

Taupe 016


Blue Shadov 058

WARNING TILE (ADWT)

Assurance detectable warning tile (ADWT) features deeply set, pre-grooved strips that can be felt through a cane or walking device to alert the visually impaired of approaching interior stairways. Meets ANSI A117.1-2017 Section 705.4 for detectable warnings in interior locations.

Order prefix: ADWT

Gauge Size	1/8" 12"× 12"	1/8" 12"× 36"	1/8" 36"× 36"
Pieces/Ctn	45	18	6
Weight/Ctn	50 Lbs.	60 Lbs.	60 Lbs.
Sq. Ft./Ctn	45	54	54



RUBBER STRINGERS + RISERS



Order prefix: STR Use prefix SSTR for SpexTones colors.

Stringer Material

 Gauge
 0.080"

 Size
 10"×72"

 Pieces/Ctn
 10

 Weight/Lin. Ft.
 0.65 Lbs.

Order prefix: RSR Use prefix SRSR for SpexTones colors. Risers Gauge Height Lengths

Pieces/Ctn

Weight/Lin. Ft.

1/8" 7" 36", 42", 48", 54", 60", 72", 84", 96", 108" 20 (72" or less), 10 (84" and up) 0.75 Lbs.

ABRASIVE GRIT STRIPS

Compliant with major safety requirements, 2" abrasive grit strips are available in six colors for rubber treads and five colors for vinyl treads. Order prefix: GRIT

- ~ Available to meet ADA and IBC requirements for contrasting color
- Yellow stripping meets OSHA safety standards
- ~ Glow-in-the-Dark meets ASTM E2072 for abrasive glow strips
- Meets California state standard code Title 24, Section 2-3306 (R)
- 3/4" strips for 130 treads available in black only




SMOOTH + RIBBED RUBBER INSERTS

Durable, easy-to-clean inserts enhance safety, work with vinyl and rubber treads and coordinate across wall base, tiles, risers, stringers and accessories.

- Available in all 68 FlexTones colors plus Canary
- Available to meet ADA requirements for contrasting color
- Canary smooth and ribbed inserts meet OSHA safety standards
- 2" strips meet California Code of Regulations, Title 24



```
Ribbed order prefix: RVI
```



CUSTOM CUTTING CAPABILITIES

Distinct Designs Studio Collection flooring can be cut to further customize any space. This system offers solid and patterned colors ideal for coordinated branding and wayfinding across any commercial environment.



FLASHCOVE[™] PREFABRICATED WALL BASE SYSTEM

By minimizing gaps between walls and corners, our aluminum-reinforced, hygienic wall base system provides virtually seamless protection from germs, bacteria, maintenance machinery, chairs and equipment.

- ~ Optional stainless steel chiklet cove cap further blocks bacteria
- ~ Available in two sizes of 10' lengths plus special-order sizing

For technical details visit flexcofloors.com



Create a more hygienic, seamless flooring system by including FlashCove with rubber sheet















RECOMMENDED ADHESIVES See product technical data sheets on flexcofloors.com for a complete list of approved adhesives.





For more information, visit flexcofloors.com or contact your Flexco distributor. For samples, call 1-800-633-3151 or visit flexcofloors.com/samples.